

### UNAUDITED CONDENSED CONSOLIDATED STATEMENT OF COMPREHENSIVE INCOME FOR THE QUARTER ENDED 30 JUNE 2010

	Individual Quarter		<b>Cumulative Quarter</b>		
	Current Year <u>Quarter</u> 30/06/2010 (RM'000)	Preceding Year Corresponding <u>Quarter</u> 30/06/2009 (RM'000)	Current Year <u>To Date</u> 30/06/2010 (RM'000)	Preceding Year Corresponding <u>Period</u> 30/06/2009 (RM'000)	
Revenue	103,215	142,253	254,425	271,085	
Operating expenses	(101,330)	(140,725)	(244,570)	(271,507)	
Other operating income	630	1,307	962	2,097	
Profit from operations	2,515	2,835	10,817	1,675	
Fair value gain on derivative financial instruments	58	-	58	-	
Fair value loss on available-for-sale financial assets	-	-	(97)	-	
Impairment loss on quoted investments	-	-	-	(7,814)	
Income from other investments and finance	836	85	472	148	
Impairment of plant, property and equipment	(11,000)	<del>-</del>	(11,000)	<u>-</u>	
(Loss)/profit before tax	(7,591)	2,920	250	(5,991)	
Taxation	2,240	(785)	14	(602)	
Net (loss)/profit for the period	(5,351)	2,135	264	(6,593)	
Other comprehensive income after tax:					
Net currency translation differences	94	145	68	130	
Net fair value gain on available-for-sale financial assets	1,275		908		
Other comprehensive income for the period, net of tax	1,369	145	976	130	
Total comprehensive (loss)/income for the period	(3,982)	2,280	1,240	(6,463)	
Net (loss)/profit attributable to: - Owners of the parent	(5,351)	2,135	264	(6,594)	
- Minority interest	(5,351)	2,135	264	(6,593)	
Total comprehensive (loss)/income attributable to: - Owners of the parent - Minority interest	(3,982)	2,280	1,240 -	(6,464) 1	
Earnings per share (sen) for (loss)/profit attributable to	(3,982)	2,280	1,240	(6,463)	
owners of the parent: - basic/diluted	(3.5)	1.4	0.2	(4.3)	

The Condensed Consolidated Statement of Comprehensive Income should be read in conjunction with the Annual Financial Report for the year ended 31 December 2009.

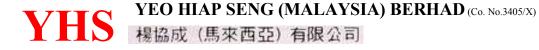


### UNAUDITED CONDENSED CONSOLIDATED STATEMENT OF FINANCIAL POSITION AS OF 30 JUNE 2010

Non-accordance to	Unaudited as at 30/06/2010 (RM'000)	Restated as at 31/12/2009 (RM'000)
Non-current assets Property, plant and equipment	66,937	82,705
Investment properties	10,583	10,799
Available-for-sale financial assets	16,151	-
Other investments	-	12,570
Intangible asset	11,751	12,704
Deferred tax assets	2,073	4,840
_	107,495	123,618
Current assets		
Inventories	49,173	75,819
Trade receivables	74,530	109,295
Amount due from immediate holding company Amounts due from related companies	13,342 614	14,000 675
Other receivables, deposits and prepayments	9,997	11,782
Derivative financial asset	58	- 11,702
Tax recoverable	219	1,400
Deposits and cash balances	89,092	41,893
·	237,025	254,864
Current liabilities		
Trade payables	27,099	46,587
Other payables and accrued expenses	58,305	65,006
Amount due to penultimate holding company	-	1,473
Tax payable	621	561
	86,025	113,627
Net current assets	151,000	141,237
Non-current liabilities		
Provision for retirement benefits	6,283	6,146
Deferred tax liabilities	1,344	4,978
	7,627	11,124
Net assets	250,868	253,731
Capital and reserves attributable to owners of the parent		
Share capital	153,548	153,548
Reserves	98,946	101,808
Treasury shares	(1,851)	(1,850)
,	250,643	253,506
Minority interest	225	225
Total equity	250,868	253,731
Net assets per share (RM) attributable to		
owners of the parent	1.64	1.66

The Condensed Consolidated Statement of Financial Position should be read in conjunction with the Annual Financial Report for the year ended 31 December 2009.





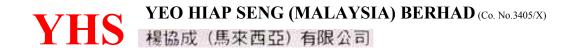
### UNAUDITED CONDENSED CONSOLIDATED STATEMENT OF CHANGES IN EQUITY FOR THE QUARTER ENDED 30 JUNE 2010

#### Attributable to owners of the parent

6 months period ended 30 June 2009	Issued Share <u>Capita</u> l (RM'000)	Share <u>Premium</u> (RM'000)	Capital <u>Reserve</u> (RM'000)	Fair Value <u>Reserve</u> (RM'000)	Foreign Exchange <u>Reserve</u> (RM'000)	Retained <u>Earnings</u> RM'000)	Treasury <u>Shares</u> (RM'000)	<u>Total</u> (RM'000)	Minority Interest (RM'000)	Total <u>Equity</u> (RM'000)
Balance as at 1 January 2009	153,548	34,445	1	-	2,529	86,484	(1,847)	275,160	225	275,385
Currency translation differences	-	-	-	-	(130)	-	-	(130)	-	(130)
Net profit for the period	-	-	-	-	-	(6,594)	-	(6,594)	1	(6,593)
Treasury shares	-	-	-	-	-	-	(1)	(1)	-	(1)
Dividends (Final dividend)	-	-	-	-	-	(6,872)	-	(6,872)	-	(6,872)
Total comprehensive loss for the period	<u> </u>				(130)	(13,466)	(1)	(13,597)	1	(13,596)
Balance as at 30 June 2009	153,548	34,445	1		2,399	73,018	(1,848)	261,563	226	261,789
6 months period ended 30 June 2010										
Balance as at 1 January 2010	153,548	34,445	1	-	2,265	65,097	(1,850)	253,506	225	253,731
Effects of adopting FRS 139 (Note 1)	-	-	-	2,770	-	-	_	2,770	-	2,770
Balance as at 1 January 2010, as restated	153,548	34,445	1	2,770	2,265	65,097	(1,850)	256,276	225	256,501
Fair value gain on available-for-sale financial assets				908	-	-	-	908	-	908
Currency translation differences	-	-	-	-	68	-	-	68	-	68
Net profit for the period	-	-	-	-	-	264	-	264	-	264
Treasury shares	-	-	-	-	-	-	(1)	(1)	-	(1)
Dividends (Final dividend)	-	-	-	-	-	(6,872)	-	(6,872)	-	(6,872)
Total comprehensive income/(loss) for the period				908	68	(6,608)	(1)	(5,633)		(5,633)
Balance as at 30 June 2010	153,548	34,445	1	3,678	2,333	58,489	(1,851)	250,643	225	250,868

The Condensed Consolidated Statement of Changes in Equity should be read in conjunction with the Annual Financial Report for the year ended 31 December 2009.



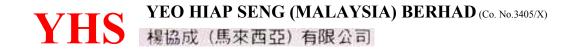


### UNAUDITED CONDENSED CONSOLIDATED STATEMENT OF CASH FLOW FOR THE QUARTER ENDED 30 JUNE 2010

	6 months ended 30/6/2010 (RM'000)	6 months ended 30/6/2009 (RM'000)
Cash flows from operating activities		
Profit/(loss) before tax	250	(5,991)
Adjustments for non-cash items	21,119	14,613
Operating profit before working capital changes	21,369	8,622
Net change in current assets	57,195	31,092
Net change in current liabilities	(31,230)	(6,974)
Cash flows from operations	47,334	32,740
Other operating activities	159	(403)
Net cash flows from operating activities	47,493	32,337
Net cash flows used in investing activities	(150)	(808)
Net cash flows used in financing activities	(1)	(2)
Net increase in cash and cash equivalents	47,342	31,527
Cash and cash equivalents at beginning of year	41,893	16,868
Effects of foreign exchange on opening balance	(143)	(130)
Cash and cash equivalents at end of period	89,092	48,265

The Condensed Consolidated Statement of Cash Flow should be read in conjunction with the Annual Financial Report for the year ended 31 December 2009.





### NOTES TO THE UNAUDITED CONDENSED FINANCIAL STATEMENTS FOR THE QUARTER ENDED 30 JUNE 2010

### 1. Accounting Policies and Basis of Preparation

The interim financial statements have been prepared in accordance with Malaysian Financial Reporting Standards (FRS) 134 Interim Financial Reporting and Paragraph 9.22 of the Bursa Malaysia Securities Berhad Main Market Listing Requirements, and should be read in conjunction with the Group's annual financial statements for the financial year ended 31 December 2009.

The explanatory notes attached to the interim financial statements provide an explanation of events and transactions that are significant to an understanding of the changes in the financial position and performance of the Group since the financial year ended 31 December 2009.

The accounting policies and methods of computation adopted by the Group are consistent with those used in the preparation of the most recent audited financial statements except that the Group has adopted the new Financial Reporting Standards (FRSs) and other interpretations that are effective for financial statements commencing 1 January 2010.

The FRSs adopted by the Group effective from 1 January 2010 are:

### FRSs, Improvements or Amendments to FRSs and Interpretations

FRS 7 FRS 8 FRS 101 FRS 123 FRS 139 Amendment to FRS 1 Amendment to FRS 7 Amendment to FRS 8 Amendment to FRS 107 Amendment to FRS 108 Amendment to FRS 110 Amendment to FRS 110 Amendment to FRS 111 Amendment to FRS 114 Amendment to FRS 118 Amendment to FRS 118 Amendment to FRS 123 Amendment to FRS 123 Amendment to FRS 123 Amendment to FRS 132 Amendment to FRS 132 Amendment to FRS 134 Amendment to FRS 136 Amendment to FRS 130 Amendment to FRS 130 Amendment to FRS 130 IC Interpretation 9 IC Interpretation 10 IC Interpretation 11 IC Interpretation 14	Financial Instruments: Disclosures Operating Segments Presentation of Financial Statements Borrowing Costs Financial Instruments: Recognition and Measurement First-time Adoption of Financial Reporting Standards Financial Instruments: Disclosures Operating Segments Statement of Cash Flows Accounting Policies, Changes in Accounting Estimates and Errors Events after the Reporting Period Property, Plant and Equipment Leases Revenue Employee Benefits Borrowing Costs Investments in Associates Financial Instruments: Presentation Interim Financial Reporting Impairment of Assets Financial Instruments: Recognition and Measurement Investment Property Reassessment of Embedded Derivatives Interim Financial Reporting and Impairment FRS 2 – Group and Treasury Share Transactions FRS 119 – The Limit on a Defined Benefit Asset, minimum Funding
IC Interpretation 14	FRS 119 – The Limit on a Defined Benefit Asset, minimum Funding Requirements and their Interaction



### 1. Accounting Policies and Basis of Preparation (continued)

The FRSs, which are effective commencing 1 January 2010 and which could have significant impact on the financial statements and applied by the Group are:

### a) FRS 8: Operating Segments

The Group's segmental reporting was presented based on the chief operating decision maker who makes decisions on the allocation of resources and assesses the performance of the reportable segments. The adoption of this standard does not have any impact on the financial position and results of the Group.

### b) FRS 101: Presentation of Financial Statements

The Group has elected to present the income statement and statement of comprehensive income in one single statement. As a result, the all non-owner changes in equity have been presented as a single line labeled total comprehensive income for the period. Comparative figures have been reclassified to conform to the current period's presentation. The adoption of this standard does not have any impact on the financial position and results of the Group.

### c) Amendment to FRS 117: Leases

Prior to the adoption of the Amendment to FRS 117, leasehold land was treated as operating lease. The considerations were classified as prepaid leasehold land in the statement of financial position. With the adoption of the Amendment to FRS 117, the classification of a leasehold land as a finance lease or an operating lease is based on the extent to which risks and rewards incident to ownership lie. Accordingly, the Group has reclassified the leasehold land to property, plant and equipment. The reclassification has been accounted for retrospectively in accordance with the transitional provision and certain comparative balances have been restated.

The effects of the reclassification of the comparatives following the adoption of the Amendment to FRS 117 as mentioned above are as follow:

RM'000	As previously reported as	Effects of Amendment to	As restated as at
	at 31 Dec 2009	FRS 117	31 Dec 2009
Prepaid lease rental	13,726	(13,726)	-
Property, plant and equipment	68,979	13,726	82,705
Total	82,705		82,705

### d) FRS 139 : Financial Instruments: Recognition and Measurement

Forward foreign currency exchange contracts of the Group have been measured at fair value and the changes in the fair value are recognised in the income statement.

Available-for-sale financial assets of the Group have been measured at fair value and changes in the fair value are recognised directly in equity as "Fair Value Reserve" until the investment is derecognised, at which time, the cumulative gain or loss is removed from the Fair Value Reserve and is recognised in the income statement. In the case where the investment is determined to be impaired, the cumulative loss is removed from the Fair Value Reserve and is recognised in the income statement.

In accordance with the transitional provision of FRS 139, the above changes are applied prospectively and the comparatives as at 31 December 2009 are not restated. Instead the changes have been accounted for by restating the opening balance of the balance sheet as at 1 January 2010.



### 1. Accounting Policies and Basis of Preparation (continued)

<u>RM'000</u>	As previously reported as	Effects of adopting	As restated as at
	<u>at 1 Jan 2010</u>	<u>FRS 139</u>	<u>1 Jan 2010</u>
<u>Assets</u>			
Other investments	12,570	(12,570)	-
Available-for-sale financial assets		15,340	15,340
Total	12,570	2,770	15,340
<u>Equity</u>			
Fair value reserve	<u>-</u>	2,770	2,770
Total	12,570	2,770	2,770

The following new FRSs and Interpretations which are applicable to the Group were issued but not yet effective and have not been applied by the Group:

Effective for financial

FRSs, Improvements or Amendments to FRSs and Interpretations				
me adoption of Financial Reporting Standards	1 July 2010			
ess Combination	1 July 2010			
lidated and Separate Financial Statement	1 July 2010			
-based Payment	1 July 2010			
urrent Assets Held for Sale and Discontinued				
tion	1 July 2010			
essment of Embedded Derivatives	1 July 2010			
es of a Net Investment in a Foreign Operation	1 July 2010			
ving Disclosure about Financial Instruments	1 January 2011			
	me adoption of Financial Reporting Standards ess Combination didated and Separate Financial Statement based Payment urrent Assets Held for Sale and Discontinued tion essment of Embedded Derivatives es of a Net Investment in a Foreign Operation			

The new FRSs and Interpretations above are expected to have no significant impact on the financial statements of the Group upon their initial application.

### 2. Disclosure of Preceding Year Unqualified Audit Report

The preceding year's audit report for the year ended 31 December 2009 was unqualified.

### 3. Cyclicality of Operations

The operations were normally influenced by higher demand during festive periods.

### 4. Unusual items affecting Assets, Liabilities, Equity, Net Income or Cash Flow

The unusual items affecting assets, liabilities, equity, net income or cash flow in the current quarter ended 30 June 2010 are as follow:

- a) The Group will be consolidating some of its operations to reduce operating costs and improve efficiency. In line with this business operations consolidation, there will be investments for building and more advanced and efficient production and packaging machinery and equipment. The Group has performed an impairment assessment in conjunction with its business operations consolidation, which resulted in an impairment of RM11 million on the Group's property, plant and equipment in the quarter under review.
- b) Following the adoption of FRS 139 as mentioned in Note 1(d) above, the total Fair Value Reserve in the equity has increased to RM3.7 million as at 30 June 2010.



### 5. Quarterly Estimations

There was no material change in the estimation methods used in this interim reporting quarter, which will have a material effect on the financial results.

### 6. Debt and Equity Securities

During the quarter, the Company purchased 1,000 of its own shares of RM1.00 each at the price of RM1.49 per share from the open market on Bursa Malaysia. The shares are held as treasury shares and the purchase was financed by internally generated funds.

As at 30 June 2010, the total treasury shares purchased amounted to 842,900 ordinary shares of RM1.00 each at the average price of RM2.20 per share. These shares purchased are being held as treasury shares as allowed under Section 67A of the Companies Act 1965. None of these treasury shares have been sold or cancelled.

### 7. Segmental Reporting

6 months period ended 30 June 2009	Malaysia (RM'000)	Singapore (RM'000)	Indonesia (RM'000)	Others (RM'000)	<u>Total</u> (RM'000)
Revenue	216,538	29,557	24,879	111	271,085
(Loss)/Profit before tax	(7,251)	513	734	13	(5,991)
6 months period ended 30 June 2010					
Revenue	209,838	39,931	4,656	-	254,425
Profit/(loss) before tax	598	215	(529)	(34)	250
Assets as at:	<u>Malaysia</u> (RM'000)	Singapore (RM'000)	Indonesia (RM'000)	Others (RM'000)	<u>Total</u> (RM'000)
31 December 2009 30 June 2010	332,304 311,176	3,269 3,674	25,003 14,324	11,666 13,054	372,242 342,228
Assets Reconciliation					
		As at 30 Jun 2010 (RM'000)			
Segment assets	`	342,228	( <b>RM'000</b> ) 372,242		
Deferred tax assets Tax recoverable		2,073 219	4,840 1.400		
Total Assets		344,520	378,482		

### 8. Valuations of Property, Plant and Equipment

There was no amendment to the valuations of property, plant and equipment brought forward.

#### 9. Significant Events

Yeo Hiap Seng Trading Sdn. Bhd., a wholly owned subsidiary of Yeo Hiap Seng (Malaysia) Berhad, had terminated its business alliance with Allswell Trading Pte. Ltd. for the sales and distribution of "Red Bull" products in Malaysia with effect from 1 April 2010.



### 10. Subsequent Events

There was no subsequent event for the current reporting quarter.

### 11. Changes in the Composition of the Group

There was no change in the composition of the Group for the current reporting quarter.

### 12. Contingent Liabilities

There was no change in the status of contingent liabilities since the last annual balance sheet date.

### 13. Performance of the Group

The Group recorded revenue of RM103.2 million for the current quarter under review, compared to RM142.3 million generated for the same quarter last year, a reduction of 27%. The lower revenue was mainly due to the termination of the distribution rights for Red Bull products effective from 1 April 2010 and lower sales to Indonesia as a result of the cancellation of 15 ML numbers.

In this quarter, the Group recorded an operating profit of RM2.5 million as compared to RM2.8 million in the previous corresponding quarter. This was caused by weaker Singapore Dollar and Indonesian Rupiah that gave rise to unrealised foreign exchange loss. On a year-to-date basis, the operating profit improved to RM10.8 million compared to RM1.7 million in the preceding year-to-date due to higher margin from Yeo's brand products, lower material costs and better control on overhead costs. However, the impairment of property, plant and equipment reduced the year-to-date pre-tax profit to RM0.25 million as compared to preceding year-to-date pre-tax loss of RM5.6 million after the impairment loss of quoted investments.

The Group recorded a pre-tax loss of RM7.6 million compared to a pre-tax profit of RM2.9 million in the previous corresponding quarter. The loss was mainly due to the impairment charge against property, plant and equipment as a result of the business operations consolidation exercise as explained in Note 4.

### 14. Material Change in Profit Before Tax As Compared to the Immediate Preceding Quarter

The Group recorded operating profit of RM2.5 million for the current quarter compared to RM8.3 million in the immediate preceding quarter. This was due to the high festive season sale in the preceding quarter and the termination of the distribution rights for Red Bull products with effect from the beginning of this quarter.

The Group pre-tax loss for the current quarter stood at RM7.6 million compared to a pre-tax profit of RM7.8 million from its immediate preceding quarter. The loss was mainly due to lower sales as explained above and the impairment of property, plant and equipment.

### 15. Prospects of the Group

The Group will continue to take measures in cost reduction and intensify promotion efforts to improve its sales and operating profit further.

### 16. Capital Commitment

Authorised capital commitments not provided and not contracted for in the interim financial statements as at 30 June 2010 in respect of property, plant and equipment for the business operations consolidation amount to RM29.5 million.



### 17. Variance from Profit Forecast

Not applicable.

#### 18. Taxation

The tax credit is as follows:

The tax credit is as follows.	Current Quarter (RM'000)	YTD (RM'000)
Income tax:		
Current tax Under provision in prior year	(72) (24)	(853) (3)
Deferred tax: Origination and reversal of	-112.	
temporary differences	2,161	978
Over/(under) provision in prior year	175_	(108)
	2,240	14

The Group's effective tax rate in the current quarter ended 30 June 2010, was higher than the statutory tax rate of 25% mainly due to the utilisation of reinvestment allowance, utilisation of tax losses previously not provided for and adjustment for over provision of deferred tax in prior years.

The Group's effective tax rate in the current year to date ended 30 June 2010, was lower than the statutory tax rate of 25% mainly due to non-allowable expenses offset by the utilisation of reinvestment allowance and utilisation of tax losses previously not provided for.

### 19. Gain on Sale of Properties

There was no sale of properties for the current reporting quarter.

#### 20. Quoted Securities

- a) During the quarter, there was no purchase/sale of quoted shares.
- b) Investments in quoted shares as at 30 June 2010 (classified as available-for-sale financial assets in the Consolidated Statement of Financial Position):

At cost	(RM 000) 27,395
Book value/market value	16,151

### 21. Corporate Proposals

There was no corporate proposal announced but not completed as at the date of this report.



### 22. Group Borrowings

There was no borrowing as at the end of the reporting period.

#### 23. Financial Instruments

#### a) Derivatives

The Group has entered into some forward foreign exchange currencies contracts to hedge its exposure to fluctuations in foreign currency arising from sales and purchases.

The details of the open foreign exchange forward contracts are as follows:

	Amount in original currency	Average Contract Rate	Contract Value	Fair Value (favourable)
	SGD million		RM million	RM million
Less than 1 year	3.25	2.35	7.63	0.06

The derivatives have been recorded on the Consolidated Statement of Financial Position for this reporting period in compliance with FRS 139 as set out in Note 1(d).

The above instruments are executed with credit worthy financial institutions in Malaysia and as such credit and counterparties risks are minimal. There are no transaction costs at the inception of these contracts. The Group is exposed to minimal cash flow risk in view of its healthy cash position.

b) Gains/(losses) arising from fair value changes in financial liabilities

There was no gain/(loss) arising from fair value changes in financial liabilities in this reporting period.

### 24. Material Litigations

There was no change in material litigations since the last annual audited financial statements other than the following:

- (i) The Board of Directors announced on 2 February 2010 that the Jakarta High Court had decided in favour of the Company and its subsidiary, PT YHS Indonesia regarding a suit filed by PT Kharisma Inti Persada ("the Plaintiff"), claiming for approximately Rupiah 219.9 billion (approximately RM77 million) for an alleged breach of an alleged agreement and an alleged distributor's appointment. The Company has on 23 March 2010 received a formal notification from the Central Jakarta District Court that the Plaintiff has filed an appeal against the Jakarta High Court's decision and the Company has on 5 April 2010 filed a counter memorandum to the Court.
- (ii) The Board of Directors announced on 11 March 2010 that the High Court of Shah Alam has on 10 March 2010 vide the proceedings under Civil Suit no. MT3-22-936-2003 granted judgement against the Company in favour of F.Y. Sdn Bhd, for the alleged breach of an agreement. The High Court did not award the quantum of damages and ordered that damages be assessed before the Registrar of the High Court. Our lawyer has advised that we have a strong case to appeal and a memorandum of appeal has been filed with the Court on 28 June 2010.
- (iii) The Board of Directors announced on 27 May 2010 that in 2003 a legal action was brought by Padu Bistari Development Sdn Bhd against the Company for damages of approximately RM6.7 million and interest thereon for an alleged unlawful termination of a lease agreement entered between the parties on 2 September 1997 for the lease of the land at Lot No. 3858 EMR 3294 Mukim Cenderiang, District of Batang Padang, Perak Darul Ridzuan for the purpose of extracting of underground water, bottling warehousing and/or any other products from the land. The matter was mentioned before the judge at the Ipoh High Court on 8 July 2010 to allow the parties to arrive at an amicable settlement. The next mention date is fixed on 29 July 2010 at the Ipoh High Court.



### 25. Dividend Proposed/Paid

- a) A final dividend of 6 sen per RM1.00 share less Malaysian corporate tax of 25% for financial year ended 31 December 2009 amounting to RM6.9 million was approved in the current quarter and paid on 8 July 2010.
- b) The Board of Directors has on 27 July 2010 approved an interim dividend of 5 sen per RM1.00 share less Malaysian corporate tax of 25% amounting to RM5.73 million in respect of financial year ending 31 December 2010 (for financial year ended 31 December 2009, 3 sen per RM1.00 share less Malaysian corporate tax of 25% amounting to RM3.44 million). The entitlement and payment dates shall be determined and announced at a later date.

### 26. Earnings Per Share

	Current Year Quarter 30/06/2010	Preceding Year Corresponding Quarter 30/06/2009	Current Year To Date 30/06/2010	Preceding Year Corresponding Period 30/06/2009
Net (loss)/profit attributable to owners of the parent (RM'000)	(5,351)	2,135	264	(6,594)
Weighted average number of ordinary shares in issue (units)	152,704,721	152,706,677	152,705,550	152,707,021
(Loss)/earnings per share: - Basic/diluted (sen)	(3.5)	1.4	0.2	(4.3)

The diluted earnings per share is the same as the basic earnings per share as the Group did not have any financial instrument in this reporting period, which may entitle its holder to ordinary shares of the Company and therefore dilute the basic earnings per share.

By Order of the Board SAU EAN NEE Company Secretary 27 July 2010 Petaling Jaya

